

Nashville Color Guard Regional

Site: Siegel High School 3300 Siegel Road Murfreesboro, TN 37129

Dimensions: 98' x 61'

Front Side Bleacher Rows: 28 Seating Capacity: appx 1200

Approximate Ceiling Height: appx 40 ft

There are no stairs to contend with in the competition area.

There are no permanent obstructions above the competition floor.

Color guards enter the competition area directly from the outdoors (covered walkway).

There is electrical power available at the front and back sideline.

Color guards exit the competition area directly to the outdoors (covered walkway).

Prop storage will be outside prior to the competition. In case of inclement weather, indoor hallways will be made available.

There will be a black vinyl tarp measuring appx $60' \times 90'$ covering the wooden gym floor surface.

There is no indoor place to fold floors after the performance.

There are separate areas for body and equipment.

Body is appx 1 minute from equipment.

Equipment warm up is approximately 2 minutes from the performance gym.

Body Warm Up

Band Room Dimensions: appx: 43' x 65' There are no permanent obstructions in the area Music may be used at moderate volumes to be determined by the contest administrator.

Equipment Warm Up

Auxiliary Gym Dimensions: appx: 100ft x 70ft Appx Ceiling Height: appx 38 ft. There are no permanent obstructions in the area. Music may be used at moderate volumes to be determined by the contest administrator.



Load and unload door for props/floor 61" wide and 81 1/2" tall



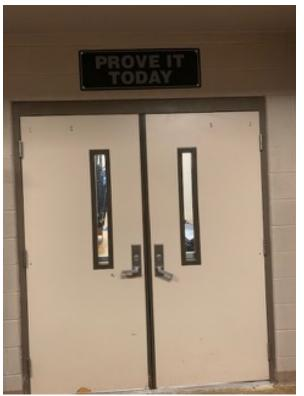
Floor/prop holding hallway door and beginning of performance entrance – All Center Bars Removable 65" wide and 82" tall



Doorway from floor/prop storage to gym entrance 67" wide and 82" tall– All Center Bars Removable



Second gym entrance for floor/prop 67" and 82" tall– All Center Bars Removable



Final gym entrance for floor/ prop and performers entrance 67" and 82" wide– All Center Bars Removable




Storage hallway for floor/prop




Gym exit door for floor/prop and performers 64" and 82" wide– All Center Bars Removable

RAIN PLAN DOORS



Rain plan performers and flor/prop exit 69" and 82"wide– All Center Bars Removable



Rain plan hallway directly outside gym door- All Center Bars Removable



Rain plan doorway 65" wide and 82"tall– All Center Bars Removable